

•

base number

Options

Options

1.To build a product code in our configurator select the specify button on the base model # product page

2. To build a manual product code on this datasheet choose from the options listed below in blue font and add the suffix to the base model #

GENERAL

Series: Mini Corniche	
Brand: Platek	
Division: Exterior	
Mounting Type: Recessed	
Mounting Location: In-Ground	
Subcategory: Walk Over	

PHYSICAL
Shape: Rectangle
Length (mm): 120
Length (in): 4 ³ / ₄
Width (mm): 43
Width (in): 1 5/8
Height (mm): 32
Height (in): 1 ¹ / ₄
Light Distribution: Uplight
Diffuser: Clear tempered glass
Gasket: Gore-Tex valve to prevent condensation
Fixture Finish: BLK / WHI / GRY / COR / ANT / BRZ
Fixture Material: Extruded Aluminum
<u> </u>

Fixture Material: Extruded Aluminum
ELECTRICAL
Lamp Type: LED
Total Output Wattage (W): 6
Dimming: Bluetooth technology or DMX
Control Gear: DMX
Driver Included: No
Driver Location: Remote
Driver Type: Constant Current - Universal
Driver Class: Class 2
Input Voltage (V): 120 - 277
Constant Current (MA): 500
LED

input Voltage (V): 120 - 277
Constant Current (MA): 500
LED
Number of LEDs: 4
Color Temperature (°K): RGBW
CRI: >80 CRI
Lamp Life (hrs): 60000
Special LEDs offerings: RGBW
OPTICAL

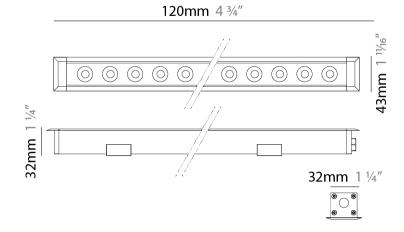
Optic°: 26 / 40 / ELL

RATINGS	AND	CERTIF	ICATI	ONS

Certified By: Certified for North American Standards
IP rating: IP67
IK Rating: IK07
Bug Rating: B1 U0 G0

PROJECT	
TYPE	
SPECIFIER	
QUANTITY	
DATE	



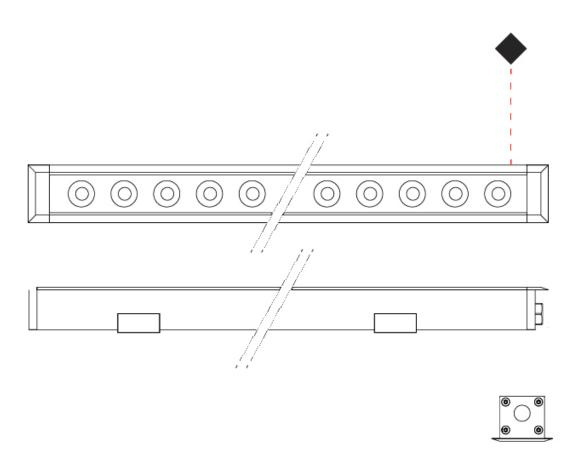






E9I636-

PROJECT	
ТҮРЕ	
SPECIFIER	
QUANTITY	
DATE	







E91639-

base number Finish

Options

Options

1.To build a product code in our configurator select the specify button on the base model # product page

2. To build a manual product code on this datasheet choose from the options listed below in blue font and add the suffix to the base model #

GENERAL

Series: Mini Corniche	
Brand: Platek	
Division: Exterior	
Mounting Type: Recessed	
Mounting Location: In-Ground	
Subcategory: Walk Over	

Modifying Location: In-Ground
Subcategory: Walk Over
PHYSICAL
Shape: Rectangle
Length (mm): 1220
Length (in): 48 ½
Width (mm): 43
Width (in): $1\frac{5}{8}$
Height (mm): 32
Height (in): 1 ½
Light Distribution: Uplight
Screws: A4 stainless steel
Diffuser: Clear tempered glass
Gasket: Gore-Tex valve to prevent condensation
Fixture Finish: BLK / WHI / GRY / COR / ANT / BRZ
Fixture Material: Extruded Aluminum
ELECTRICAL

ELECTRICAL
Lamp Type: LED
Total Output Wattage (W): 46
Dimming: Bluetooth technology or DMX
Control Gear: DMX
Driver Included: No
Driver Location: Remote
Driver Type: Constant Current - Universal
Driver Class: Class 2
Input Voltage (V): 120 - 277
Constant Current (MA): 500
LED
Number of LEDs: 22

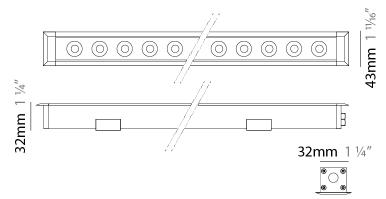
Driver Class: Class 2
Input Voltage (V): 120 - 277
Constant Current (MA): 500
LED
Number of LEDs: 32
Color Temperature (°K): RGBW
CRI: >80 CRI
Lamp Life (hrs): 60000
Special LEDs offerings: RGBW
OPTICAL

Optic°: 26 / 47 / ELL

RATINGS AND CERTIFICATIONS
Certified By: Certified for North American Standards
IP rating: IP67
IK Rating: IK07
Bug Rating: B1 U0 G0

PROJECT	
ТҮРЕ	
SPECIFIER	
QUANTITY	
DATE	

1200mm	47	1/4"

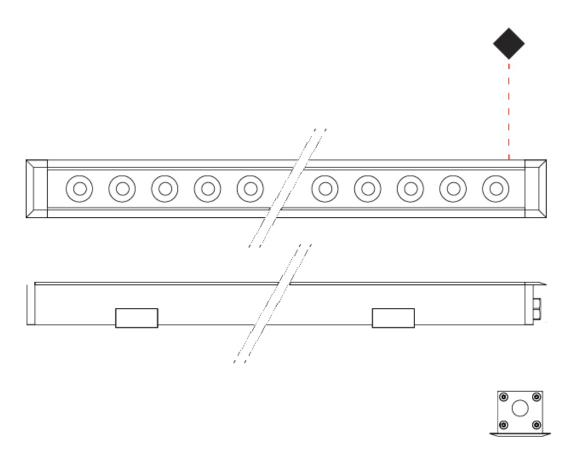






E9I639-

PROJECT
ТУРЕ
SPECIFIER
QUANTITY
DATE







E91640-

base number Finish

Options

Options

1.To build a product code in our configurator select the specify button on the base model # product page

2. To build a manual product code on this datasheet choose from the options listed below in blue font and add the suffix to the base model #

GENERAL

Series: Mini Corniche	
Brand: Platek	
Division: Exterior	
Mounting Type: Recessed	
Mounting Location: In-Ground	
Subcategory: Walk Over	

Mounting Location: In-Ground	
Subcategory: Walk Over	
PHYSICAL	
Shape: Rectangle	
Length (mm): 920	
Length (in): 36 1/4	
Width (mm): 43	
Width (in): 1 ½	

Height (mm): 32 Diffuser: Tempered Glass - 5mm / 3/16" thick

Gasket: Gore-Tex valve to prevent condensation inside the fitting.

Fixture Finish: BLK / WHI / GRY / COR / ANT / BRZ

Fixture Material: Extruded Aluminum

ELECTRICAL

ELECTRICAL
Lamp Type: LED
Total Output Wattage (W): 35
Dimming: Bluetooth technology or DMX
Control Gear: DMX
Driver Included: No
Driver Location: Remote
Driver Type: Constant Current - Universal
Driver Class: Class 2
Input Voltage (V): 120 - 277
Constant Current (MA): 500

LED	
Number of LEDs: 24	
Color Temperature (°K): RGBW	
CRI: >80 CRI	
Lamp Life (hrs): 60000	
Special LEDs offerings: RGBW	

OPTICAL

Optic°: 28 / 47 / ELL

RATINGS AND CERTIFICATIONS

Certified By: Certified for North American Standards	
IP rating: IP65	
IK Rating: IK07	
Bug Rating: B1 U0 G0	

PROJECT	
ТҮРЕ	
SPECIFIER	
QUANTITY	
DATE	



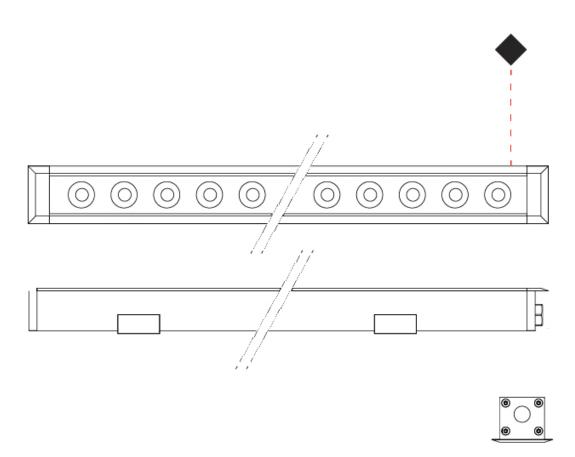
920mm 36 1/4" 43mm 1 11/16" \bigcirc (\bigcirc) 32mm 1 1/4" 32mm 1 1/4"





E9I640-

PROJECT	
ТҮРЕ	
SPECIFIER	
QUANTITY	
DATE	







MINI CORNICHE


PROJECT	
ТҮРЕ	
SPECIFIER	
QUANTITY	
DATE	

Fixture Finish













Digital: Not all screens are calibrated the same, and therefore, colors will appear differently between screens. **Physical:** When texture is involved, there will be variations in color, character and tone within a product series and between product families.





MINI CORNICHE

	PROJECT
	TYPE
	SPECIFIER
	QUANTITY
	DATE

LEGEND

=	loor-mounted				
7 w	CALL THE CALL	¥	pivotable	⊛	special LED (upon request) RGB, RGBW, tunable, gold+, meat+, art+, fashion+
× 1	vall and ceiling: recessed and surface mounted	S	rotating	0	warm dim / natural dimming LED
↑ ce	eiling-mounted and wall-mounted	Œ	illuminate tilted	0	rechargeable battery powered
→ w	vall-mounted	I	color of suspension cable	THEO	fixture with natural vivid LED (upon request)
or	mni-directional light distribution	←···	length of suspension cable	CRI	color rendering index
di	lirect light distribution	D	reflector degree selection	(K)	color temperature
di	lirect/indirect light distribution	s s	super spot	(<u>X</u>)	lumen (luminous flux)
in	ndirect light distribution	*	lens	₹	efficacy (lumens per watt)
as	symmetric light distribution	8	lens pack	UGR	Unified Glare Rating (UGR) range from 5-40
au	ura light distribution	0	shine ring	€	marine grade (AISI 316 stainless steel)
₯ ro	ound wall or ceiling cut-out	\odot	integrated shine ring with diffuser	3	walk on
Sc	quare wall or ceiling cut-out		free individual colors 01-29	②	drive on
ද ි දු th	he supplied jig specifies the cutout dimensions	C	individual colors: 00 (free of charge), 01-25 (extra charge)	DSC	Dark Sky Compliance
d•₊+ m	ninimum distance (meters) lamp - object	♦	luminaire part to be colored (F1)	Ġ	Americans with Disabilities Act (less than 4" off the wall located between 27"-84" from floor)
<u></u> re	ecessed depth	lack	luminaire part to be colored (F2)		lamp protected against explosion
‡ ce	eiling thickness in mm	•	luminaire part to be colored (F3)		blown glass using traditional methods by master glass blower
1 ce	eiling thickness selection		luminaire part to be colored (F4)		acoustic material
== (st	limmable DP (phase), DV (0-10V), DD (dali), DS step-dim)		luminaire part to be colored (F5)		protection class I, protection insulation
in cc	ncluded or excluded LED driver/transformer/ ontrol gear	•	color of 3-circuit adaptor		protection class II, protection insulation
රි se	eparately switchable	\odot	indirect diffuser	. (11)	ETL Certified to UL and CSA Standards
•் y se	ensor	0	direct diffuser	շ (Մ) տ	UL Certified to UL and CSA Standards
[re	emote control	0	ball-proof (upon request)	(B)	CSA Certified to UL and CSA Standards
) av	vailable upon request	9	accessory	(\mathbf{Z})	Certified for North American Standards

IP RATING

IP20	protected against ingress of solid bodies greater than 12.5mm (finger)
IP33	protected against ingress of solid bodies greater than 2.5mm protected against sprays of water up to 60 degrees from the vertical (rain)
IP40	protected against ingress of solid bodies greater than 1mm (wire) no protection against the ingress of moisture
IP43	protected against ingress of solid bodies greater than 1mm (wire) protected against sprays of water up to 60 degrees from the vertical (rain)
IP44	protected against ingress of solid bodies greater than 1mm (wire) protected against water splashed from all directions
IP54	protected against limited ingress of dust (wet rooms/covered outdoor areas) protected against water splashed from all directions
IP65	protected against ingress of dust protected against jets of water
IP66	protected against ingress of dust protected against powerful jets of water or heavy seas
IP67	protected against ingress of dust protected against immersion of water between 15cm - 1m for 30 minutes
IP68	protected against ingress of dust protected against immersion of water under pressure for long periods

IK RATING

above the surface)

IK02	protected against 0.2 joules impact (equivalent to 0.25kg mass dropped from 80mm above the surface)
ІКОЗ	protected against 0.35 joules impact (equivalent to 0.25kg mass dropped from 140mm above the surface)
IK04	protected against 0.5 joules impact (equivalent to 0.25kg mass dropped from 200mm above the surface)
IK05	protected against 0.7 joules impact (equivalent to 0.25kg mass dropped from 280mm above the surface)
1K06	protected against 1 joules impact (equivalent to 0.25kg mass dropped from 400mm above the surface)
IK07	protected against 2 joules impact (equivalent to 0.5kg mass dropped from 400mm above the surface)
IK08	protected against 5 joules impact (equivalent to 1.7kg mass dropped from 300mm above the surface)
IK09)	protected against 10 joules impact (equivalent to 5.0kg mass dropped from 200mm above the surface)

protected against 20 joules impact (equivalent to 5.0kg mass dropped from 400mm above the surface)

protected against 0.14 joules impact (equivalent to 0.25kg mass dropped from 56mm